

Data Sheet N2264, Rev. -

15CTQ035/040/045 15CTQ035/040/045/S



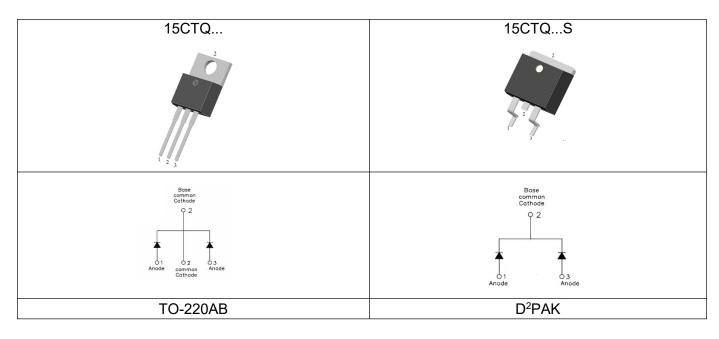
15CTQ.../15CTQ...S SCHOTTKY RECTIFIER

Features

- 150 °C T_J operation
- Center tap configuration
- Low forward voltage drop
- High purity, high temperature epoxy encapsulation for enhanced mechanical strength and moisture resistance
- High frequency operation
- Guard ring for enhanced ruggedness and long term reliability
- Terminals finish: 100% Pure Tin
- This is a Pb Free Device
- All SMC parts are traceable to the wafer lot
- Additional testing can be offered upon request

Applications

- Switching power supply
- Converters
- Free-Wheeling diodes
- Reverse battery protection



Maximum Ratings@Tc=25°C unless otherwise specified

Characteristics	Symbol	Condition	Max.	Units
Peak Repetitive Reverse Voltage Working Peak Reverse Voltage DC Blocking Voltage	Vrrm V _{rwm} Vr	-	35(15CTQ035) 40(15CTQ040) 45(15CTQ045)	V
Average Rectified Forward Current	I _{F (AV)}	Tc=112°C, In DC	7.5(Per Leg) 15(Per Device)	A
Peak One Cycle Non-Repetitive Surge Current(per leg)	I _{FSM}	8.3ms, Half Sine pulse	180	А

• China - Germany - Korea - Singapore - United States •

http://www.smc-diodes.com - sales@ smc-diodes.com -



Technical Data Data Sheet N2264, Rev. -

15CTQ035/040/045 15CTQ035/040/045/S



Electrical Characteristics:

Characteristics	Symbol	Condition	Тур.	Max.	Units
Forward Voltage Drop (per leg)*	V _{F1}	@ 7.5A, Pulse, TJ = 25 °C @ 15A, Pulse, TJ = 25 °C	0.51 0.63	0.84	V
	V _{F2}	@ 7.5A, Pulse, TJ = 125 °C @ 15A, Pulse, TJ = 125 °C	0.45 0.59	0.72	V
Reverse Current (per leg)*	I _{R1}	@V _R = rated V _R T _J = 25 °C	0.01	1.0	mA
	I _{R2}	@V _R = rated V _R T _J = 125 °C	5	15	mA
Junction Capacitance (per leg)	Ст	@V _R = 5V, T _C = 25 °C f _{SIG} = 1MHz	360	400	pF
Voltage Rate of Change	dv/dt	-	-	10,000	V/µs

* Pulse width < 300 $\mu s, \ duty \ cycle < 2\%$

Thermal-Mechanical Specifications:

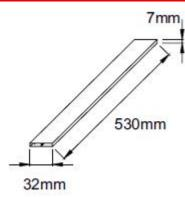
Characteristics	Symbol	Condition	Specification	Units
Junction Temperature	TJ	-	-55 to +150	°C
Storage Temperature	T _{stg}	-	-55 to +150	°C
Typical Thermal Resistance Junction to Case(per leg)	Rejc	DC operation	3	°C/W
Typical Thermal Resistance, case to Heat Sink	R _{0cs}	Mounting surface, smooth and greased	0.5	°C/W
Case Style	TO-220AB D ² PAK			

Tube Specification

Device	Package	Weight	Shipping
15CTQ	TO-220AB	1.8g	50pcs / tube
15CTQS	D ² PAK	1.85g	800pcs / reel

For information on tape and reel specifications, including part orientation and tape sizes, please refer to our tape and reel packaging specification.

Tube Specification(TO-220AB)



http://www.smc-diodes.com - sales@ smc-diodes.com

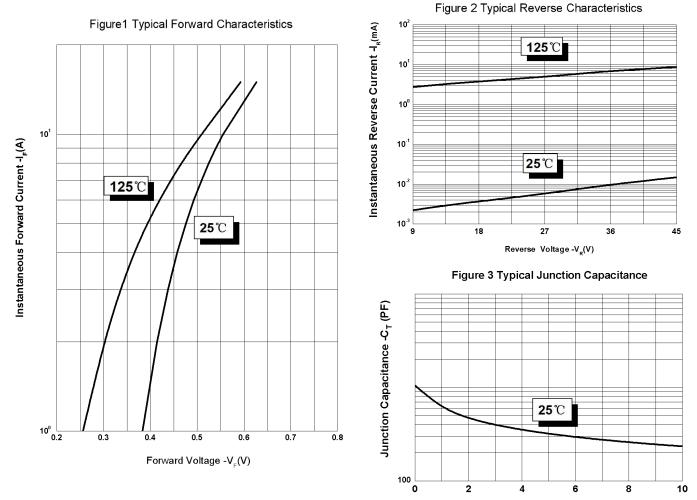


Data Sheet N2264, Rev. -

15CTQ035/040/045 15CTQ035/040/045/S

RoHS 🗭

Ratings and Characteristics Curves



Reverse Voltage - $V_{R}(V)$

Marking Diagram



15CTQ035S SSG XXXXX Where XXXXX is YYWWL

15CTQ035/S	= Part Name
SSG	= SSG
YY	= Year
WW	= Week
L	= Lot Number

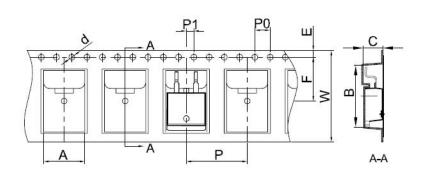


15CTQ035/040/045 15CTQ035/040/045/S

Technical Data Data Sheet N2264, Rev. -

RoHS 🗭

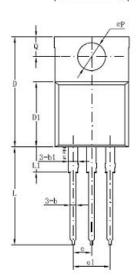
Carrier Tape Specification D²PAK

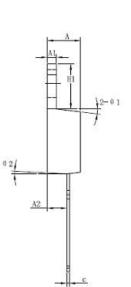


Symbol	Millimeters		
Symbol	Min.	Max.	
A	10.70	10.90	
В	16.03	16.23	
С	5.11	5.31	
d	1.45	1.65	
E	1.65	1.85	
F	11.40	11.60	
P0	3.90	4.10	
Р	15.90	16.10	
P1	1.90	2.10	
W	23.90	24.30	

Mechanical Dimensions TO-220AB







Symbol	Dimensions in millimeters		
	Min	Typical	Max
A	3.56	-	4.83
A1	0.51	-	1.4
A2	2.03	-	2.92
b	0.38	-	1.02
b1	1.14	-	1.78
С	0.31	-	0.61
D	14.22	-	16.51
D1	8.38	-	9.42
E	9.65	-	10.67
е	-	2.54	-
e1	-	5.08	-
H1	5.84	-	6.86
L	12.7	-	14.73
L1	-	-	6.35
ΦΡ	-	3.56	-
Q	2.54	-	3.43

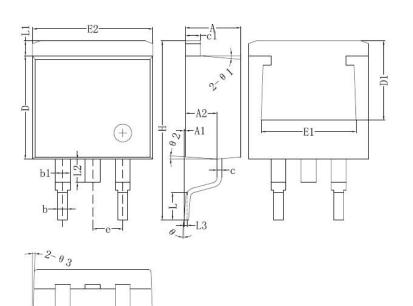


15CTQ035/040/045 15CTQ035/040/045/S



Technical Data Data Sheet N2264, Rev. -

Mechanical Dimensions D²PAK



Symbol	Dimensions in millimeters			
Symbol	Min.	Max.		
A	4.06	4.83		
A1	0	0.26		
b	0.51	0.99		
b1	1.14	1.78		
С	0.31	0.74		
c1	1.14	1.65		
D	8.38	9.65		
D1	6.4			
E1	6.22			
E2	9.65	10.67		
е	2.54BSC			
Н	14.6	15.88		
L	1.78	2.8		
L1	-	1.68		
L2	-	2.2		
L3	0.255BSC			
Θ	0	8°		

China - Germany - Korea - Singapore - United States http://www.smc-diodes.com - sales@ smc-diodes.com -



Technical Data Data Sheet N2264, Rev. -

15CTQ035/040/045 15CTQ035/040/045/S



DISCLAIMER:

1- The information given herein, including the specifications and dimensions, is subject to change without prior notice to improve product characteristics. Before ordering, purchasers are advised to contact the SMC Diode Solutions sales department for the latest version of the datasheet(s).

2- In cases where extremely high reliability is required (such as use in nuclear power control, aerospace and aviation, traffic equipment, medical equipment, and safety equipment), safety should be ensured by using semiconductor devices that feature assured safety or by means of users' fail-safe precautions or other arrangement.

3- In no event shall SMC Diode Solutions be liable for any damages that may result from an accident or any other cause during operation of the user's units according to the datasheet(s). SMC Diode Solution assumes no responsibility for any intellectual property claims or any other problems that may result from applications of information, products or circuits described in the datasheets.
4- In no event shall SMC Diode Solutions be liable for any failure in a semiconductor device or any secondary damage resulting from use at a value exceeding the absolute maximum rating.

5- No license is granted by the datasheet(s) under any patents or other rights of any third party or SMC Diode Solutions.
6- The datasheet(s) may not be reproduced or duplicated, in any form, in whole or part, without the expressed written permission of SMC Diode Solutions.

7- The products (technologies) described in the datasheet(s) are not to be provided to any party whose purpose in their application will hinder maintenance of international peace and safety nor are they to be applied to that purpose by their direct purchasers or any third party. When exporting these products (technologies), the necessary procedures are to be taken in accordance with related laws and regulations.